

# The CWB Two-Tier Seasonal Climate Forecast System 2009




### **Climate Forecast System Development Team at CWB**

Research and Development Center Central Weather Bureau Taipei, Taiwan, Republic of China

#### Abstract

The CWB Seasonal Climate Forecast System (CFS) developed at the Research and Development Center at Central Weather Bureau of Taiwan became operational in December 2009. It is a two-tier forecast system consists of 3 major components: statistical-dynamical SST forecast module (CWB-OPGSST), global atmosphere forecast system (GFS), and statistical downscaling module. CWB-OPGSST uses a point-wise multi-linear regression multi-model super ensemble scheme with 4 statistical models and 2 intermediate air-sea coupled dynamical models to predict sea surface temperature between 60S and 60N. In addition to CWB-OPGSST, the SST generated by NCEP CFS (NCEP-SST) is used as another forecasted condition. Two atmospheric generation circulation models (AGCM), CWB Global Forecast System (CWB-GFS) and ECHAM5, are used to predict the atmosphere part. The operational system CWB 2-tier CFS1 is formed by 4 suites of different combinations of forecasted SST and AGCM, namely, CWB-GFS/CWB-OPGSST, CWB-GFS/NCEP-SST, ECHAM5/CWB-OPGSST, and ECHAM5/NCEP-SST. Each suite has 10 members, differentiated by different initial conditions for the atmosphere and ocean occurring on 10 sequential days. Each member integrates for 7 months. For the hindcast runs the atmospheric initial conditions are obtained from NCEP Reanalysis-2, while for the forecast runs the initial conditions are obtained from NCEP GDAS available at NCEP. Singular Vector Decomposition (SVD) method is used to downscale large-scale parameters to 9 weather stations in Taiwan.

#### Models in CWB 2-tier CFS



NCEP-RSM ECHAM4/IR aiwan Area Forecast For each AGCM+fSST Control run initialized at 12Z on the last day of each month, 1981-2005 **CWB CFS** Hindcast DATA BASE Extra 9 members initialized prior to control run initial time in progressively 24 hours interval Each hindcast is integrated for 7 months In total 4 Suites CWB/GAM+CWB/OPGSST. CWB/GAM+NCEP/CESSST ECHAM5+CWB/OPGSST, ECHAM5+NCEP/CFSSST **CWB CFS Hindcast DATA FLOW** WBGAM/OPGSS 10 members

> CHAM5/CFS SS 10 members

7-month forecast

#### WBGAM/CFS SS IC NCEP/Reanalysis 2 10 members Ensemble (40 members) ECHAM5/OPGSST CWB/OPGSST 10 members NCEP/CFS

## LEAD-234..

**Operational Procedure** 

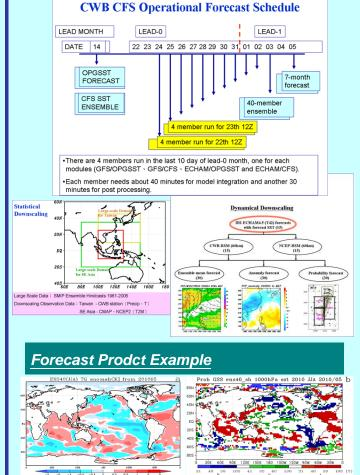




FIG 1. SST forecast for JJA 2010, (a) anomaly, (b) probability forecast mask with Gerrity Skill Score (GSS) > 0. The first forecast month is May 2010.








FIG 3. Ensemble forecast by dynamical downscaling for JJA 2010. From (a) to (c) are 850 hPa wind anomaly, precipitation anomaly, and 2meter temperature anomaly. The first forecast month is May.

#### **On-Going Development**

- Upgrade CWBGAM T42L18 to T119L40
- Improve model usages for climate extremes (cold surge, heat wave, torrential rains, drought, strong winds) outlook
- Develop one-tier Seasonal Forecast System